

四川旭茂微科技有限公司

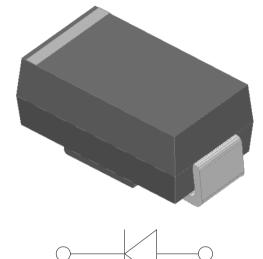
Sichuan Xu Mao Micro Technology Co., Ltd SS34L THRU SS320L

Surface mount LVF Schottky diode Reverse Voltage40V-200v Forward current-3A

Features

LVF Schottky chip Low VF, Low power losses, high efficiency Ldeal for surface mounted applications Plastic Case Material has UL Flammability

Mechanical Data Package: SMB Terminals:Tin Plated leads, solderable per Mil-STD-750 Method 2026 Polarity: As marked Molding compound meets UL 94 V-0 flammability rating, ROHS-compliant



Maximum Ratings (Ta=25℃ Unless otherwise

Type Number	SYMBOL	SS34L	SS36L	SS38L	SS310L	SS315L	SS320L	Umit
Maximum Recurrent Peak Reverse Voltage		40	60	80	100	150	200	V
Maximum RMS Voltage		28	42	56	70	105	140	V
Maximum DC Blocking Voltage		40	60	80	100	150	200	V
Maximum Average Forward Rectified Current at TL = 100 $^{\circ}C$	IO _(AV)	3.0					А	
Peak Forward Surge Current 8.3ms Single half-sine-wave superimposed on rated load(JEDEC Method) on rated	IFSM	60.0				A		
Forward Surge Current (Non-repetitive) @1ms, square wave, 1 cycle, Tj=25℃		120.0				А		
Current squared time @1ms≤t8.3≤ms Tj=25℃,Rating of per diode	l ² t	14.9				A ² S		
Maximum Forward Voltage at 3.0A DC	V _{FM}	0.45	0.55	0.65		0.	85	V
Maximum Reverse Current TA = 25 °C	IR	0.2 0.1			mA			
at Rated DC Blocking Voltage TA = 100 $^\circ C$	IR	10.0 5.0						
Typical Thermal Resistance Between junction and	R_{QJa}	65.0		°C/W				
Operating Junction Temperature Range	TJ				°C			
Storage Temperature Range	T _{STG}	—55to+150			°C			

四川旭茂微科技有限公司 SS34L THRU SS320L Sichuan Xu Mao Micro Technology Co.,Ltd

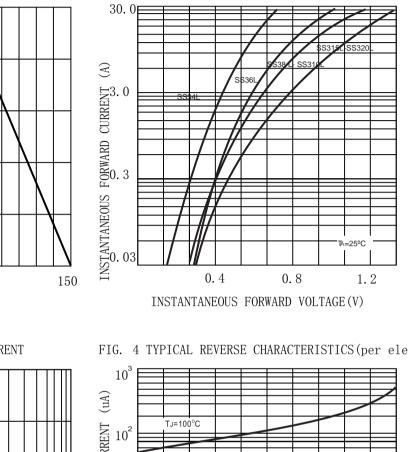
100

FIG. 1MAXIMUM AVERAGE FORWARD CURRENT DERATING

50

LEAD TEMPERATURE(℃)

FIG. 2TYPICAL FORWARD CHARACTERISTICS



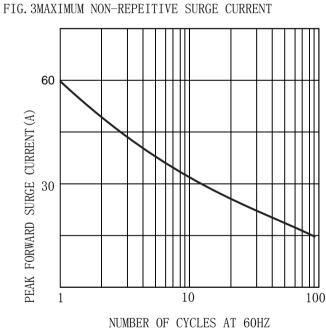
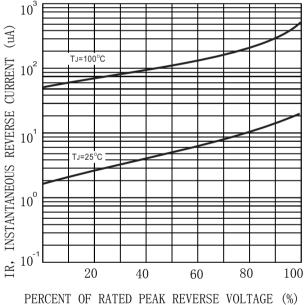


FIG. 4 TYPICAL REVERSE CHARACTERISTICS (per element)





3.0

1.5

AVERAGE FORWARD RECTIFIED CURRENT (A)



SS34L THRU SS320L

MARKING INFORMATION

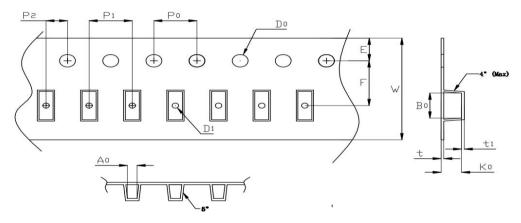


Ss**= Logo
**** = Date Code Marking
SS**= Marking Code

Print according to customer request

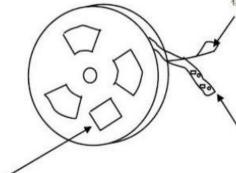
PACKING REQUIRMENTS

Carrier tape packing



Specifi ons		Carrier tape type	Ao	Во	Ко	Ро	W	t	Exiplain
SME	3	Anti-static	3.8± 0.10	5.4± 0.10	2.45± 0.10	4.00 ± 0.10	12.0± 0.10	0.23± 0.05	





装件袋 (CARRIER TAPE)

标签黏着面(仅一面)

DEVICE TYPE	Tape width	13"Reel				
		Q'TY/REEL (pcs)	BOX/CAR TOON	Q'TY/REEL (pcs)		
SMB	12mm	3000	20	60000		

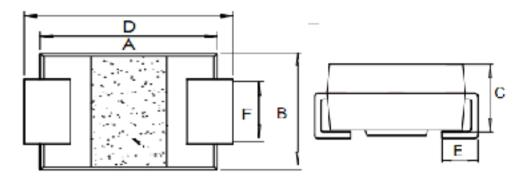


四川旭茂微科技有限公司 Sichuan Xu Mao Micro Technology Co.,Ltd

SS34L THRU SS320L

Outline Dimensions

SMB



SMB						
DIM	INC	HES	MM			
	MIN	MAX	MIN	MAX		
А	0.16	0.19	4	4.8		
В	0.13	0.15	3.3	3.9		
С	0.08	0.10	2	2.5		
D	0.18	0.22	4.5	5.5		
E	0.03	0.06	0.7	1.5		
F	0.06	0.10	1.5	2.5		



Important Statements and disclaimers.

Do not copy or modify file information without permission.

Xumao Micro reserves the right to modify this document and its products.

Specifications are available without prior notice. Customer shall obtain and confirm the latest product information and specifications prior to final design, purchase or use.

Xumao Micro does not assume any implied warranties, including warranties of fitness for special purposes, non-infringement and merchantability.

The products shown here are not designed and licensed for demanding equipment at a level of reliability or for human life and any life-saving related applications or life-sustaining, such as medical devices, transportation equipment, aerospace machinery, and so on. Customers who use or sell these products for such applications do so at their own risk.

As Xumao Micro uses batch number as tracking benchmark, please provide batch number for tracking in case of exception.