

Surface mount LVF Schottky diode Reverse Voltage40V-200v Forward current-5A

Features

LVF Schottky chip

Low VF, Low power losses, high efficiency Ldeal for surface mounted applications

Plastic Case Material has UL Flammability



Package: SMAFL

Terminals:Tin Plated leads, solderable per

Mil-STD-750 Method 2026

Polarity: As marked

Molding compound meets UL 94 V-0 flammability rating,

ROHS-compliant





Maximum Ratings (Ta=25 $^{\mbox{\tiny \mathbb{C}}}$ Unless otherwise

Maximum Natings (Ta-23 C Offices office wise									
Type Number		SS 54L	SS 545L	SS56L	SS 58L	SS 510L	SS 515L	SS 520L	Umit
Maximum Recurrent Peak Reverse Voltage	V_{RRM}	40	45	60	80	100	150	200	V
Maximum RMS Voltage	V_{RMS}	28	31.5	42	56	70	105	140	V
Maximum DC Blocking Voltage	V_{DC}	40	45	60	80	100	150	200	V
Maximum Average Forward Rectified Current at TL = 100 $^{\circ}$	IO _(AV)	5.0						Α	
Peak Forward Surge Current 8.3ms Single half-sine-wave superimposed on rated load(JEDEC Method) on rated		100.0						Α	
Forward Surge Current (Non-repetitive) @1ms, square wave, 1 cycle, Tj=25℃	- IFSM	200.0						Α	
Current squared time @1ms≤t8.3≤ms Tj=25℃, Rating of per diode	l ² t	41.5			A ² S				
Maximum Forward Voltage at 5.0A DC	V_{FM}	0.	45	0.55	0.	65	0.	85	V
Maximum Reverse Current TA = 25℃		0.2 0.1					m A		
at Rated DC Blocking Voltage TA = 100 ℃	IR	10.0 5.0					mA		
Typical Thermal Resistance Between junction and		65.0					°C/W		
Operating Junction Temperature Range		—55to+150					$^{\circ}$ C		
Storage Temperature Range			—55to+150				$^{\circ}$ C		

FIG. 1MAXIMUM AVERAGE FORWARD CURRENT DERATING

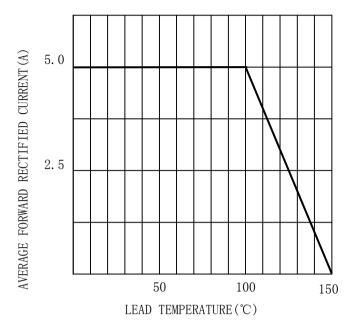


FIG. 2TYPICAL FORWARD CHARACTERISTICS

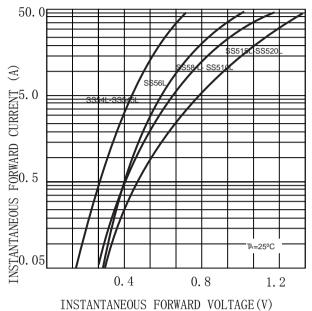


FIG. 3MAXIMUM NON-REPEITIVE SURGE CURRENT

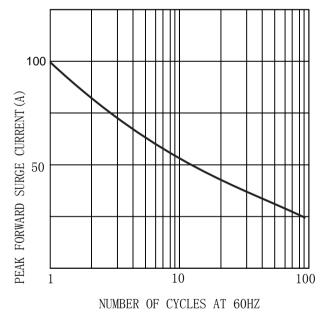
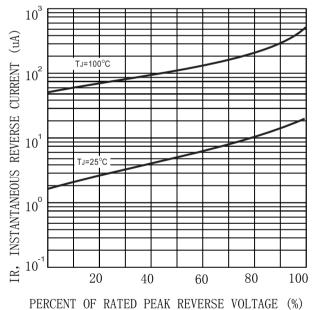


FIG. 4 TYPICAL REVERSE CHARACTERISTICS (per element)



MARKING INFORMATION



= Logo

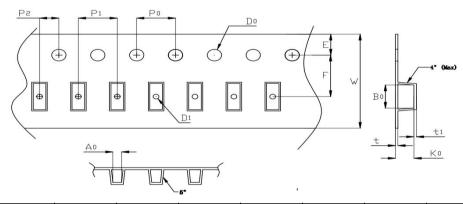
**** = Date Code Marking

SS**= Marking Code

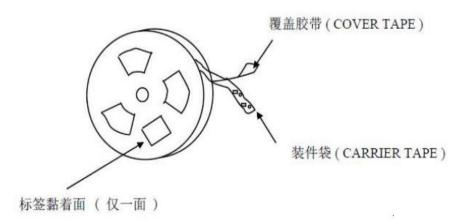
Print according to customer request

PACKING REQUIRMENTS

Carrier tape packing



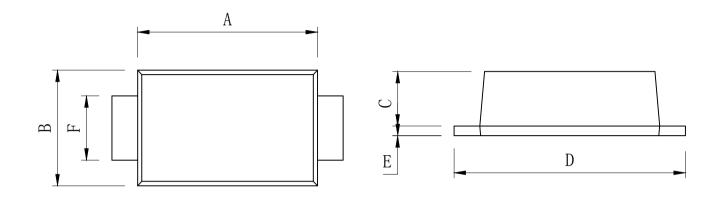
Specificati ons	Carrier tape type	Ao	Во	Ко	Ро	W	t	Exiplain
SMAFL	Anti-static	2.83± 0.10	4.9± 0.10	1.45± 0.05	4.00± 0.10	12.0± 0.10	0.23± 0.05	



DEVICE	Tape		13"Reel		7"Reel			
	TYPE	width	Q'TY/REEL (pcs)	BOX/CAR TOON	Q'TY/REEL (pcs)	Q'TY/REEL (pcs)	BOX/CAR TOON	Q'TY/REEL (pcs)
	SMAFL	12mm	10000	20	200000	3000	64	192000

Outline Dimensions

SMAFL



SMAFL								
DTM	INC	HES	MM					
DIM	MIN	MAX	MIN	MAX				
A	0. 13	0. 15	3. 2	3.8				
В	0.09	0. 11	2.3	2. 7				
С	0.03	0.05	0.8	1.2				
D	0. 16	0.20	4	5				
Е	/	0.01	/	0.3				
F	0.04	0.08	1	2				



Important Statements and disclaimers.

Do not copy or modify file information without permission.

Xumao Micro reserves the right to modify this document and its products.

Specifications are available without prior notice. Customer shall obtain and confirm the latest product information and specifications prior to final design, purchase or use.

Xumao Micro does not assume any implied warranties, including warranties of fitness for special purposes, non-infringement and merchantability.

The products shown here are not designed and licensed for demanding equipment at a level of reliability or for human life and any life-saving related applications or life-sustaining, such as medical devices, transportation equipment, aerospace machinery, and so on. Customers who use or sell these products for such applications do so at their own risk.

As Xumao Micro uses batch number as tracking benchmark, please provide batch number for tracking in case of exception.